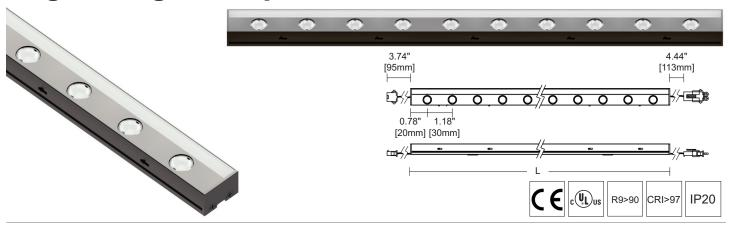


Elegance LightRun Spot



Description

Elegance LightRun Spot is an innovative, multi-functional linear lighting solution. This small and discreet luminaire (2.75"L) is ideal for undershelf applications in museums, retail and/ or hospitality. It combines high performance, miniature LED spots together with uniform diffused ambient lighting.

The LED spots and diffused light stripe can be controlled separately, enabling the user to select and switch between a spot light effect or a diffused lighting effect, or a combination of both. Requires separate drivers (Patent Pending). Each 2 LEDs group can be controlled separately by an onboard switch. Different CCT options are available. Specifier can select a different CCT for LED spots and for diffused stripe light. Length is customizable.

Body

Surface mounted LED system in extruded aluminum. Available in different length configurations starting from 2.75" with in crement of 2.36". Section 38.18"

Mounting

Additional mounting options include:

- Integrated magnets for easy installation
- L brackets
- U mounting clips

Finish

Anodized Black or Silver finish.

Accessories

Mounting accessories included.

Extension cable to be ordered separately.

LED Sources

Combination of 2 types of LEDs

Wall Wash **Spot Light** Applied LED High Power LED SMD LED **SDCM** 3-Step MacAdam 3-Step MacAdam CRI 97. R9>90 97. R9>90 Watts 7W/Ft 7W/Ft Lumens 950Lm/Ft 975Lm/Ft **Efficacy** 135Lm/W 139Lm/W 2700K. 3000K. 3500K. 4000K CCT

- Other **CRI** and **CCT** options available on request. A combination of 2 CCTs is available.

Optics

Spot Light - Fixed Lens: Beam Angle: 21° / 29° / elliptical (22° x 47°)

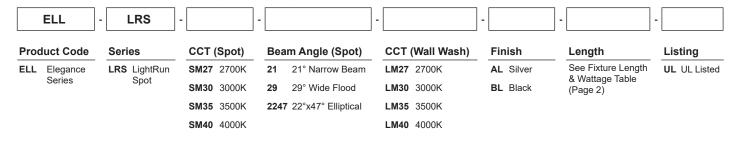
Wall Wash - Opal diffuser: Beam Angle: Extra wide

Driver

Spot Light: 500mA Constant Current Remote Driver (order separately) **Wall Wash:** 500mA Constant Current Remote Driver (order separately)

Applications

Miniature linear light. Delivers two types of light effects - a homogenous, diffused light effect together with spot light. An ideal solution for display showcase, under-shelf and under cabinet illumination. Application areas: Retail, cabinet displays, showcases, jewelry displays, residential, restaurants, museums.



Rev.10.18.22



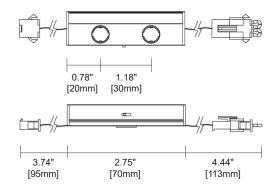
Elegance LightRun Spot



Fixture Length & Wattage Table

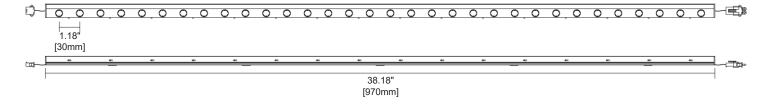
Length Code	Length (mm)	Length (Inches)	No. of LEDs		LED Power		Nominal Lumen	
	,	,	Spot	Wash	Spot	Wash	Spot	Wash
0070	70	2.75	2	13	1.4W	1.4W	190Lm	195Lm
0130	130	5.11	4	26	2.8W	2.8W	380Lm	390Lm
0190	190	7.48	6	39	4.2W	4.2W	570Lm	585Lm
0250	250	9.84	8	52	5.6W	5.6W	760Lm	780Lm
0310	310	12.20	10	65	7W	7W	950Lm	975Lm
0370	370	14.56	12	78	8.4W	8.4W	1140Lm	1170Lm
0430	430	16.92	14	91	9.8W	9.8W	1330Lm	1365Lm
0490	490	19.29	16	104	11.2W	11.2W	1520Lm	1560Lm
0550	550	21.65	18	117	12.6W	12.6W	1710Lm	1755Lm
0610	610	24.01	20	130	14W	14W	1900Lm	1950Lm
0670	670	26.37	22	143	15.4W	15.4W	2090Lm	2145Lm
0730	730	28.74	24	156	16.8W	16.8W	2280Lm	2340Lm
0790	790	31.10	26	169	18.2W	18.2W	2470Lm	2535Lm
0850	850	33.46	28	182	19.6W	19.6W	2660Lm	2730Lm
0910	910	35.82	30	195	21W	21W	2850Lm	2925Lm
0970	970	38.18	32	208	22.4W	22.4W	3040Lm	3120Lm

Minimum Length = 2.75" (70mm)



Maximum Length = 38.18" (970mm)

Increment: 2.36" (60mm)

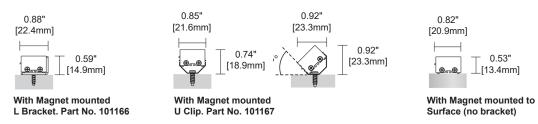




Elegance LightRun Spot

Mounting Options (Included)

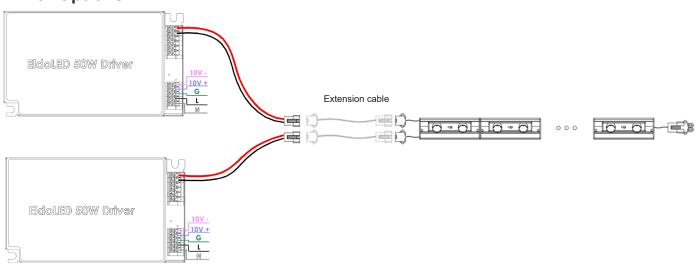
Fixture has integrated magnet to mount optional brackets (below)



Accessories



Driver Options



** **2E47D1** (0-10V) Vin = 90-305VAC 50/60Hz lout = 2x500mA V=8-55V P = 50W Max. 2x25W

Dimensions: 8.39"x3.62"x1.69"

Rev.10.18.22

^{* 1} driver for 7.48" to 38.00" length