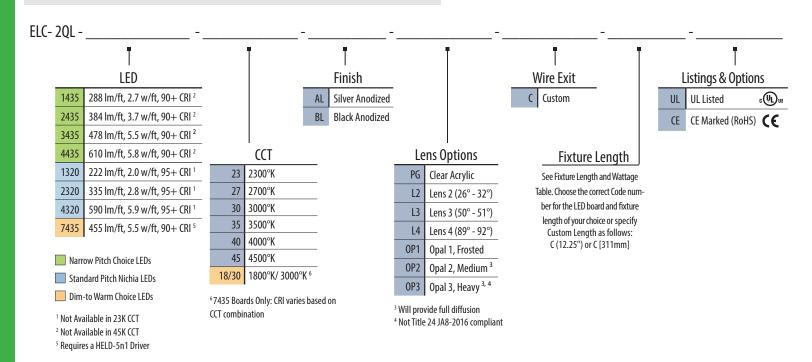


2QL CHOICE QUARTER ROUND EXTRUSION - LENSED

2QL Choice: IP40 | Quarter Round extrusion fits snugly into corners for bright, even linear lighting. UL Listed dry/damp. Includes selection of 8 LED Boards: 3 with Nichia LEDs on a Standard Pitch; 4 with EssentialLEDs Choice LEDs on a Narrow Pitch, and 1 with Choice LEDs with Dim-to-Warm (3000°K to 1800°K) capability when used with a HELD-5n1 driver. See lumen outputs, CCTs, wattage and other variables on Choice Linear Fundamentals.


Available in Silver or Black Finishes. Choice of Clear Acrylic lens (standard), 3 Opal diffusion lenses, or three focusing lenses L2 (26°- 32°), L3 (50°- 51°) or L4 (89° - 92°).


AVAILABLE IN LENGTHS UP TO 143.3" [3640MM]



CV

JA8





2QL's self-contained mounting flange allows the fixture to fit tightly into corners, with a 94° beam angle and wide field angle for fully lighting shelf and undercabinet spaces. 2QL can tuck neatly behind a lighting valance, as illustrated at left, or if no valance is provided, 2QL can mount flush with the front edge of the shelf or cabinet. The fixture's slim, finished back surface ensures an attractive presentation, as shown in the photos to the right.

The 2QL flangeis scored for easy drilling; mounting holes should be drilled approximately every 20" (minimum two holes per fixture). The 2QL fixture can also be mounted using VHB tape.



2QL mounted on shelf edge

When visible, the slim 2QL fixture adds an attractive accent to cabinetry

(Beam Angle based on 2QL fixture with Clear Acrylic lens)

.76" [19.30mm]

1.02" [25.91mm]

76" [19.30mm]



